



ApeosPro C810 / C750 / C650



FUJIFILM Business Innovation Corp.

New Times, New Apeos

The new "Apeos" offers advanced features with high security level and easy operability to help business diversify with times. "Apeos" devices are able to connect smoothly with a variety of solutions and services to realise an all new agile remote workstyle of working anytime, anywhere.

FUJIFILM

÷.

ApeosPro c810/c750/c650

Copy / Print	Scan	Fax* ³	Printing Resolution	Paper Weight	Paper Size
Colour/Monochrome 81 ppm*1	Colour/Monochrome 270 ppm* ²	Super G3 Fax	2,400 × 2,400 dpi	52 to 350 gsm	100×148 mm to 330×1,300 mm

Cloud enabled
 Mobile enabled
 Supports Long paper

*1: For C810. C750 is 75 ppm, and C650 is 65 ppm.

*2: 1 pass, 2 sided scanning.

*3: Optional.

High performance multifunction printers with dual role

With a wide range of paper versatility, beautiful output quality, and high durability, a wide range of promotional materials can also be created quickly in-house. In addition to professional quality in house print option, this multifunction device with office friendly solutions (Cloud, Mobile, Cost management), consistent user experience and high level of security makes it also a perfect fit for normal office use environment.



In-house production of promotional materials

Professional output quality Various in-line finishing options



One device, dual role
Production and office work
Fast and efficient operation



 Easy Connectivity
 Seamless connectivity from anywhere using mobile and cloud services



Safe guarding information • Important information is well protected

Customer who requires

- A device that can create flyers and catalogues quickly to take advantage of business opportunities
- A device that can make beautiful in-house samples that cannot be taken outside, such as mock-ups of new products
- A device that can print on a wide range of papers such as lightweight paper, cardstock paper, and embossed paper
- A device for general office use, in terms of functions and operability
- Sharing creative team's output management with other teams



Creates a variety of promotional materials immediately in-house

Promotes in-house production of eye-catching promotional materials

Supports a wide range of paper sizes and thicknesses, and can create a variety of deliverables. You can easily create flyers, business cards, and posters to expand your business.

- Supports a wide range of sizes from postcards to long paper (330 × 1,300 mm*)
- Supports a wide range of thicknesses from 52 gsm lightweight paper to 350 gsm cardstock paper
- Renewed the core technology for image writing, and prints beautifully even on envelopes and embossed paper with uneven surface
- * When feeding paper from Bypass Tray installed directly to the printer, or from Multi Sheet Inserter for Banner Print. When printing on one side. 2 sided printing is up to 330 × 762 mm.

Print beautifully on various types of paper

Supports the various characteristics of paper, enabling high-precision output.

- The sensor detects misalignment of paper traveling at high speed and automatically corrects it
- By adjusting the force applied to the paper according to the paper thickness, stable paper feed is performed even with cardstock paper, and high registration accuracy is achieved
- Built-in decurler flattens paper curl and stabilises paper feed
- While viewing the amount of curl on paper, curl adjustments can be performed in real time*
- The optimum output conditions for each type of paper, such as transfer conditions, can be registered (maximum: 100) so that high-quality output can be achieved efficiently simply by selecting the paper type
- * Optional

Variable data printing for effective marketing campaigns

Create in-house highly appealing promotional materials by customising messages and images to suit each individual in the target audience.

- Supports variable printing, which prints one sheet at a time with the content replaced
- Supports industry standard PPML with variable printing

Beautiful post-processing output with in-line finishing options

From printing to post-processing, you can do it all at once.

- Beautifully designed full page photo booklets with full bleed trim
- High-quality booklet with a square back finish for a flat book spine
- Crease* function to create unique accordion fold for promotional materials
- İnsert oversized A3 size paper as covers
- Supports frequently used office functions Punch, Side Stitch, Saddle Staple, and Single Fold
- Note: Optional. See page 9 for details on the output options and postprocessing.
- * Up to five creases can be made for mountain fold and valley fold. Folding is performed manually.





Full Bleed Trim

Professional Output Quality

"World's first" high resolution LED printhead print output

Latest technology to achieve professional quality image and high-definition printing.

- World's first* LED printhead with 2,400 dpi resolution
- Vibrant colours with Super EA Eco toner and its smallest toner particles for smooth gradation
- Clear reproduction of images with fine lines and small text
- Gloss function brings the beautiful glossy finish to the end product (e.g. photos.)
- * Dry-type electrophotographic method. As of March 2021. According to our research.

Highest productivity level with continuous operations

Excellent durability and ability to handle core output and high volume printing.

- Achieves print speed as high as 81 ppm*1
- Low wear photoconductor drum with long life reduces the frequency of drum replacement
- High capacity paper feed up to 7,360 sheets*2
- Replace toner and add paper without stopping the print jobs in progress, and maximise machine runtime
- *1: For C810. C750 is 75 ppm, and C650 is 65 ppm.
- *2: 80 gsm paper. When High Capacity Feeder C3-DS is installed.

Maintain print quality with easy adjustment

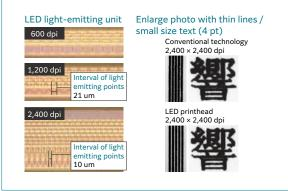
Use inbuilt standard SIQA* to easily & quickly adjust the print quality.

- Simply scan the dedicated charts to automatically calculate the appropriate adjustment values for both
 Side 1 & 2 Registration, Density Uniformity Adjustment, and Adjust Image Transfer
- Quick & simple user operation without need of remembering fine calibration values
- In addition to print quality, machine utilisation rate is also improved
- * Simple Image Quality Adjustment

Supporting Technologies World's first*, LED printhead to achieve 2,400 x 2,400 dpi high resolution

LED printheads, which are compact and have high image quality, have evolved to be sharper and higher definition.

- <Features>
- Thin emitting light to write the image
- The exposure unit does not vibrate because there is no drive mechanism
- High resolution of 2,400 dpi and digital magnification correction
- * Dry-type electrophotographic method. As of March 2021. According to our research.





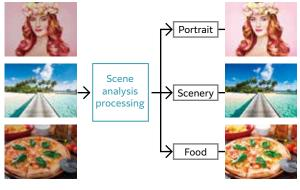
Optimise device performance with GP Controller*

GP Controller provides even higher image quality and productivity.

* Graphic Print Controller

High image quality

- 1,200 × 1,200 dpi high-resolution RIP processing
- 10-bit smooth gradation correction
- Beautifully reproduces text, thin lines, and gradations
 3D calibration that allows for colour adjustment of not
- 3D calibration that allows for colour adjustment of not only CMYK single colours, and also for mixture of colours
- RGB images, such as photos, are made even more beautiful by automatically* detecting if they are "Portrait" or "Scenery" and correcting them to match the characteristics
- * You can also specify the correction method manually.



Auto RGB image detect function

High productivity

- Heavy duty RIP function with high-speed processing for high-quality or variable data print jobs
- Equipped as a standard with the RIP accelerator board that produces high speed performance beyond the physical specifications of the server
- High speed serial transmission technology enables high speed job transfer to multifunction devices

Multifunction

- Easy operation with drag & drop of jobs during preview tasks like imposition or merging
- Supports industry standard of Adobe[®] PDF Print Engine 5.0*
- Comes with industry standard of JDF* format for higher-level systems integration, post-processing systems or building a hybrid-system with offset-printing
- Software linkage capability (e.g. variable printing) enhances and streamlines printing operations
- * Optional



GP Controller D01

Note:

A monitor, keyboard and mouse are required.
 Images are for illustration purposes only. Actual product may change.



One device, dual role - Production & Office work

Professional quality + Latest office MFD functionalities

One device that can be used for customers who want to use professional use functions and office functions.

- Equipped with advanced office functions and operability
 Linkage with software and cloud services streamlines
- office operationsVarious output methods are available to suit user needs and skills
- GP Controller provides detailed output instructions for professional use
- With the PCL driver, you can easily and conveniently give print instructions for the office

Various features saving time and effort in scanning operation

Scanned data can be transferred through a variety of methods including Email, URL, and send to PC (SMB/ FTP/SFTP).

- Data can be sent by using multiple features simultaneously
- Improve your digitalisation process with features including automatic orientation of scanned page to upright position, correcting the skewed page, or removing blank pages
- In addition to TIFF and JPEG, the scanned data can be converted to OCR-enabled* or high compression/ specific colour PDF or DocuWorks documents. Also they can be converted to editable Excel/Word documents*
- With ScanAuto, you can easily send the scanned data to your e-mail address by simply pressing a button
- * Optional.

Fast and efficient operation

Fast startup and output. You can use it anytime you want.

- Smart WelcomEyes detects approaching user, and automatically recovers from a power-saving state
- High-end model, yet recovers from sleep mode within 30 seconds
- First Copy Output Time of 5.4 seconds*

* Colour priority mode.

Smartphone becomes a "portable operation panel"

Seamless connectivity with mobile devices for Copy, Fax, Print, Scan^{*2} jobs using the Print Utility^{*1} application.

- Mobile device can be used as an alternative UI for operations control to minimise common touch points
- Frequent settings can be saved as "Favourites"
- Directly send fax or email with the addresses stored in the smartphone
- Minimise printer touch points for hygiene reasons
 Note: Connect to machine via wireless environment.
- *1: It can be downloaded free of charge from Google Play™ or App Store.
- *2: E-mail, Scan to Folder.



Simple scanning to yourself

With ScanAuto, you can easily send scanned data with a touch of a button

- Automatically adjusts the orientation or 1-sided/2-sided of the original document
- Automatically sets user mail address as the destination by using user authentication function

Streamline operations for remote work style

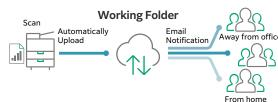
Do not miss any faxes when you are working remotely

- Paperless fax function automatically stores received faxes into folders which can be transferred to a PC or sent as emails
- Received faxes can be forwarded to your mobile device by email
- Received faxes can be transferred to Working Folder*1
- It can be sorted by fax number, date received, and
- person in charge^{*2} Incoming fax processing can be switched by time, day of the
- Week and period*2
 For example, you can switch from paper-based output
- to an electronic transfer in a single operation*²
- *1: Cloud services provided by FUJIFILM Business Innovation. A separate contract is required.
- *2: Optional.

Share information anytime, anywhere

With Working Folder* and internet access, documents can be viewed regardless of time and location.

- Can be linked smoothly with multifunction devices, DocuWorks, and mobile devices
- Documents in Working Folder can be printed from the control panel
- Scanned documents will be assigned a file name and stored in Working Folder. An email notification will be sent to relevant users



 Cloud services provided by FUJIFILM Business Innovation. A separate contract is required.



Easy and secure output even when you are working remotely

With Cloud On-Demand Print*, you can register documents from a PC or mobile device to the cloud server and print them from the designated multifunction device.

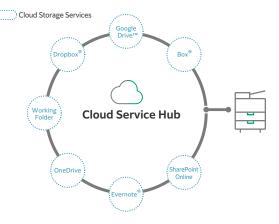
- Can be operated securely using a User ID and password
- Fear of loss or stolen data is minimised
- No dedicated driver is required

 * Cloud services provided by FUJIFILM Business Innovation. A separate contract is required.

Centralised cloud integration

Cloud Service Hub* allows single sign-on to multiple cloud storage services.

- Specific storage location can be assigned for scanned documents directly from the multifunction device
- Searching documents from multiple cloud services is supported
- Full-text search on scanned documents can be performed with OCR



 \ast Cloud services provided by FUJIFILM Business Innovation. A separate contract is required.

Print out from any multifunction device within the office

With Server-less On-Demand Print*, you have the flexibility to print outs from any of the connected multifunction devices.

- Improves productivity by printing from another available multifunction device when the current device is in use
- Up to 100 units can be linked
- Specific job settings can be revised at the device level to save time (1 sided to 2 sided, all monochrome)
- * Optional

Flexibility in office layout

Supports Wireless LAN environment*.

- Using Wi-Fi Direct, up to five mobile devices can be connected simultaneously at given time with single multifunction device
- * Optional.



Safeguard important information

Information is an important asset which should be protected at all cost

Protect from unauthorised user

Multiple options of setting user authorisation allow administrator to select a right combination as per given environment.

Local Authentication

- Authentication by Remote Server*
- IC Card Authentication*
- User-specific feature access
- Private Charge Print
- * Optional.

Additional layer of unwanted access can be created for specific users. (e.g. guests).

Secondary Ethernet Kit*

* Optional.

Protects Data

Protects against any malicious intent of hacking, tampering with device / system settings.

- Encryption of stored data
- Uses TPM* 2.0 chip for encryption key management
- Deletes settings and document information all at once
- * Trusted Platform Module

Protects the information by means of strong encryption while transferring it between devices, servers etc.

- Encryption of communication paths by SSL/TLS or IPsec
- Encryption when transferring via SMBv3 and SFTP
- Scan file encryption/signature
- Email encryption and signature by S/MIME
- TLS version limit Elliptic curve cryptography
- WPA3



Protect from unauthorised access

Protects device settings at multiple levels by clearly demarking change restrictions for different target audience - End users, IT administrators and Service Engineers.

- Service representative operation restriction
- Account lock to prevent unauthorised access
- Information for changing the default password
- Warnings displayed when using global IP address

Prevents unauthorised program from installing without notice. Robust IT audits are supported with device data logs for easy tracking.

- Software signature verification
- Remote update restrictions
- IP address filtering
- Tampering detection at startup and automatic restoration when tampering is detected
- Prevention of tampering during operation
- Audit log
- Audit log system transfer

Prevents operation errors

Prevents information leakage due to inadvertent mistakes by administrators and users.

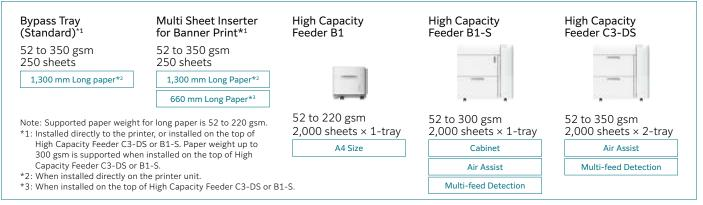
- Scan documents to be delivered to fixed destination
- Re-enter fax recipient
- Annotations
- Hidden text printing*
- Digital code embedding and tracking function*
- * Optional.

Security certifications

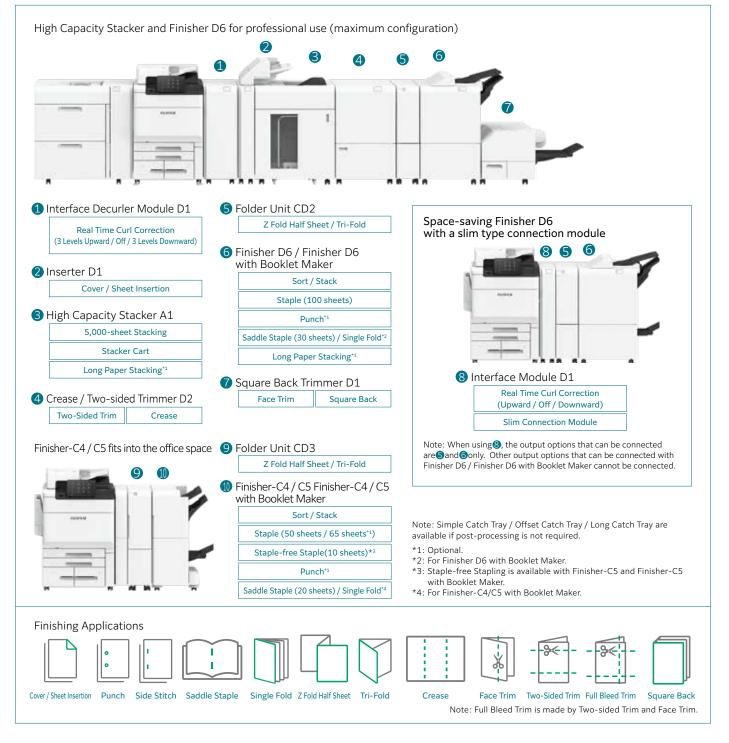
 Certified with ISO/IEC 15408, which is the international standard for designing and operating IT security

Optional

Feeding Options



Output Options



Basic Specifications / Print Function

Item Type		Description			
		C810	C750	C650	
		Console			
Colour Capa	ability	Full colour			
Printing Res	olution	2,400×2,400 dpi			
Continuous	Print Speed*1	A4: 81 ppm, A3: 42 ppm	A4: 75 ppm, A3: 37 ppm	A4: 65 ppm, A3: 34 ppm	
	Tray 1, 2	Standard size: Max A3, 11 x Custom size: Max 330 x 488			
Paper Size* ²	Tray 3, 4	Standard size: Max A4, Lett	er, Min JIS B5		
SIZC	Bypass Tray (Tray 5) * ³	Standard size: Max A3, 11 x Custom size: Max 330 x 1,3	17"; Min A6 00 mm*4, Min 100 x 148 mm		
	Tray 1 to 4	52 to 300 gsm			
Paper Weight*5	Bypass Tray (Tray 5) * ³	52 to 350 gsm*6			
	Standard	520 sheets x 2-tray + 840 s	heets + 1,230 sheets + Bypass	Tray 250 sheets	
Paper Tray Capacity* ⁷	Optional	Multi Sheet Inserter for Ban High Capacity Feeder B1: 2, High Capacity Feeder B1-S: High Capacity Feeder C3-D5	000 sheets x 1-tray 2,000 sheets x 1-tray		
	Max	7,360 sheets [Standard + H	igh Capacity Feeder C3-DS]		
Output Tray	Capacity*7 *8	500 sheets			
Power Supply		AC220-240 V +/- 10 %, 10 A, 50/60 Hz common			
Maximum Power Consumption		2.4 kW Sleep Mode: 0.5 W, Low Power Mode: 150 W, Ready Mode: 193 W			
Dimensions*9		W 780 x D 793 x H 1,154 mm			
Weight*9		246 kg			

conditions such as output data, use of auto image quality adjustment, is performed, use of mixed paper sizes / types, switching th feeding tray and use of long paper output.
*2: Image loss width: Lead edge 4.0 mm, Trail edge 4.0 mm, Front 3.0 mm, Rear 3.0 mm.
*3: The optional Multi Sheet Inserter for Banner Print is available for smooth and stable feeding of long paper.
*4: When a standard Byass Tray or optional Multi Sheet Inserter for Banner Print is connected directly to main unit (including when High Capacity Feeder B1 is connected). Automatic duplex printing support up to 330 x 762 mm.
*5: It is recommended to use our recommended paper. Correct print output may not be possible depending on the requirement.
*6: For Banner Printing, uncoated paper: 52 to 220 gsm, coated paper: 106 to 220 gsm.
*7: 80 gsm paper.
*8: When the Catch Tray is installed.
*9: When Bypass Tray closed. The output option is not connected. conditions such as output data, use of auto image quality adjustment, is performed, use of mixed paper sizes / types, switching the

Scan Function

Item	Description
Туре	Colour Scanner
Scan Resolution	600 x 600 dpi, 400 x 400 dpi, 300 x 300 dpi, 200 x 200 dpi
Scan Speed	Same as the Scan Speed for the Duplex Automatic Document Feeder
Scanning Method	Store to folder (TWAIN Interface support), Scan to PC, Scan to e-mail

Copy Function

Item	Description	
Scan Resolution	600 x 600 dpi	
Printing Resolution	2,400 x 2,400 dpi (Text-Photo / Photo), 600 x 600 dpi (Text / Map)	
Paper Size*	Standard size: Max A3, 11 x 17"; Min A6 Custom size: Max 330 x 488 mm, Min 100 x 148 mm	
First Copy Output Time	B/W: 4.1 sec. (A4 / Monochrome priority mode) Colour: 5.4 sec. (A4 / Colour priority mode)	
*: Image loss width: Lead edge 4.0 mm, Trail edge 4.0 mm, Front 3.0 mm, Rear 3.0 mm.		

Print Server [GP Controller D01]

-	
Item	Description
Туре	External
CPU	Intel® Core™ i3-8100 Processor (3.60 GHz)
Storage device	Hard disk: 1 TB (System) + 1 TB (Option), DVD Multi drive
Memory capacity	16 GB (Max: 32 GB)
Server Operation System	Windows 10 IoT Enterprise LTSC 2019 (64 bit)
Page Description Language	Adobe® PostScript® 3™, PDF/VT-1, PDF/VT-2, PPML, VIPP*1
Print Data Format	PS, PDF2.0, PDF/X-1a, PDF/X-3, PDF/X-4, PDF/X-5, EPS, TIFF, JPEG
Supported Operating System *2	Windows 11 (64 bit), Windows 10 (32 bit / 64 bit), Windows Server 2022 (64 bit), Windows Server 2019 (64 bit), Windows Server 2016 (64 bit), Windows Server 2012 R2 (64 bit), Windows Server 2012 (64 bit) macOS 13 / 12 / 11 / 10.15 / 10.14
Interface	Ethernet: 1000BASE-T / 100BASE-TX / 10BASE-T x 2 USB: USB3.1 x 4 (front side Gen1 x 2, back side Gen2 x 2), USB2.0 x 4 (back side)
Network Protocol	TCP/IP (lpd / FTP / IPP*3 / SMB / JDF / HTTP), Bonjour
Power Supply	AC100-240 V +/- 10 %, 5.0-2.5 A, 50/60 Hz common
Maximum Power Consumption	0.26 kW
Dimensions	W 98 x D 400 x H 340 mm
Weight	7 kg

*1: VIPP stands for Variable Information Production Printware. Usr *2: Please refer to our official website for the latest supported OS. *3: Used to work with Xerox FreeFlow Digital Workflow Collection.

Fax Function (Optional)

Item Description		
Original Size	Max: A3, 11 x 17", Long document (Longest 600 mm)	
Recording Paper Size	Max: A3, 11 x 17"; Min: A5	
Transmission Time	2 seconds and more but fewer than 3 seconds*1	
Transmission Mode	ITU-T G3	
Applicable Lines	Telephone subscriber line, PBX, Fax communication (PSTN), Maximum 3 ports*2 (G3-3 ports)	

high-speed mode (28.8 kbps or faster, JBIG). Only indicates the time for transmitting the image information and been not include the communication control time. The total communication time will vary depending on the contents of the document, the type of machine receiving the fax, and line condition. *2: No. of FAX lines is up to 3 ports. Port refers to number of channels for FAX.

Duplex Automatic Document Feeder

Item		C810	C750	C650
Original Size / Paper Weight Capacity* ²		Max: A3, 11 x 17"; Min: A6*1 38 to 200 gsm (In Duplex: 50 to 200 gsm)		
		250 sheets		
Scan	Copy (A4, Simplex)	B/W: 81 ppm Colour: 81 ppm	B/W: 75 ppm Colour: 75 ppm	B/W: 65 ppm Colour: 65 ppm
Speed*3	Scan	B/W: 135 ppm, Colour: 135 ppm (1 pass, 2 sided scanning; B/W: 270 ppm, Colour: 270 ppm) [Standard Document (A4), 200 dpi, to Folder.]		

*2: 80 gsm paper.
*3: The scanning speed varies depending on the documents.

High Capacity Feeder B1 (Optional)

Item	Description
Paper Size	A4, Letter, JIS B5, 7.25 x 10.5" (184 x 267 mm)
Paper Weight	52 to 220 gsm
Feeding Capacity / Number of Tray*	2,000 sheets x 1-tray
Dimensions / Weight	W 389 x D 610 x H 377 mm, 29 kg
*: 80 gsm paper.	

High Capacity Feeder B1-S (Optional)

Item	Description
Paper Size	Standard size: Max A3, 11 x 17", Min A6*1 Custom size: Max 330 x 488 mm*², Min 100 x 148 mm
Paper Weight 52 to 300 gsm	
Feeding Capacity / Number of Tray* ³	2,000 sheets x 1-tray
Power Supply	AC100-120 V +/- 10 %, 2.5 A, AC220-240 V +/- 10 %, 1.5 A, 50/60 Hz common
Maximum Power Consumption 360 W	
Dimensions / Weight W 988 x D 762 x H 992 mm, 160 kg*4	

Capacity Feeder. *1: When setting main scanning 100 to 182 mm paper, Post Card Kit is required. *2: If you are using paper length 488 mm to 660 mm, optional Multi Sheet Inserter for Banner Print is required. It is recommended to install optional Position Adjuster. *3: 80 gm paper. *4: Excluding Bypass Tray.

High Capacity Feeder C3-DS (Optional)

Item	Description
Paper Size Standard size: Max A3, 11 x 17", Min A6*1 Custom size: Max 330 x 488 mm* ² , Min 100 x 148 mm	
Paper Weight 52 to 350 gsm	
Feeding Capacity / Number of Tray*3 2,000 sheets x 2-tray	
Power Supply AC100-120 V +/- 10 %, 6 A, AC220-240 V +/- 10 %, 4 A, 50/60 Hz commo	
Maximum Power Consumption 880 W	
Dimensions / Weight W 988 x D 762 x H 992 mm, 199 kg*4	

Capacity Feeder. *1: When setting main scanning 100 to 182 mm paper, Post Card Kit is required. *2: If you are using paper length 488 mm to 660 mm, optional Multi Sheet Inserter for Banner Print is required. It is recommended to install optional Position Adjuster. *3: 80 gm paper. *4: Excluding Bypass Tray.

Catch Tray (Optional)

14 m m	Description			
Item	Offset Catch Tray	Long Catch Tray		
Paper Size	Standard size: Max A3, 11 x 17"; Min A6 Custom size: Max 330 x 660 mm*1, Min 100 x 148 mm	Standard size: Max A3, 11 x 17"; Min A6 Custom size: Max 330 x 1,300 mm, Min 100 x 148 mm		
Paper Weight	52 to 350 gsm			
Paper Capacity*2	500 sheets	300 sheets (Paper length up to 488 mm) 100 sheets (Paper length above 488 to 729 mm) 10 sheets (Paper length above 729 to 1,300 mm)		
Dimensions / Weight	W 423 x D 399 x H 331 mm, 6 kg	W 941 x D 397 x H 495 mm, 5 kg		

Folder Unit (Optional)

Item		Description	
item		Folder Unit CD3	Folder Unit CD2
Z Fold Half	Paper Size	A3, 11 x 17", JIS B4	
Sheet	Paper Weight	64 to 90 gsm	60 to 90 gsm
	Paper Size	A4, Letter	
Tri-fold	Paper Weight	64 to 90 gsm	60 to 90 gsm
in loid	Paper Capacity*1	30 sheets	
Power Supply / Maximum Power Consumption		AC100-127 V +/- 10 %, 1 A, AC200-240 V +	-/- 10 %, 0.6 A, 50/60 Hz common* ² , 120 W
Dimensions / Weight		W 232 x D 588 x H 992 mm, 52 kg	W 235 x D 725 x H 992 mm, 55 kg
	Init CD3 is option sher D6 with Boo	for Finisher-C4 / C5 and Finisher-C4 / C5 with Bool klet Maker.	klet Maker. Folder Unit CD2 is option for Finisher D6

*1: 82 gsm paper.
*2: Power supply separate from the Main Unit is required.

Finisher-C4 / C5, Finisher-C4 / C5 with Booklet Maker (Optional)

Itom		Description	
ltem		Finisher-C4 / C5	Finisher-C4 / C5 with Booklet Maker
	Output Tray	Sort (Offset available) / Stack (Offset availab	le)
Туре	Finishing Tray	Sort (Offset available) / Stack (Offset availab	le)
	Booklet Tray	-	Sort / Stack
	Output Tray	Standard size: Max A3, 11 x 17", Min A6 Custom size: Max 330 x 1,300 mm, Min 100) x 148 mm
Paper Size	Finishing Tray	Standard size: Max A3, 11 x 17", Min A5 Custom size: Max 330 x 488 mm, Min 203 x	182 mm
Paper	Output Tray	52 to 350 gsm*1	
Weight	Finishing Tray	52 to 350 gsm*1	
	Output Tray	500 sheets (A4)	
Paper Capacity* ²	Finishing Tray	[Without Stapling] A4: 3,000 sheets, JIS B4 or larger: 1,500 sheets, A5: 1,000 sheets, Mixed Size Stacking*: 300 sheets [With Stapling] A4: 200 sets or 3,500 sheets, JIS B4 or larger: 100 sets or 1,500 sheets, A5: 100 sets or 1,000 sheets, Mixed Size Stacking*3; 70 sets or 200 sheets	[Without Stapling] A4: 1,500 sheets, JIS B4 or larger: 1,500 sheets, A5: 1,000 sheets, Mixed Size Stacking ⁴³ : 300 sheets [With Stapling] A4: 200 sets or 1,500 sheets, JIS B4 or larger: 100 sets or 1,500 sheets, A5: 100 sets or 1,000 sheets, Mixed Size Stacking ⁴³ : 70 sets or 200 sheets
	Booklet Tray	-	20 sets*4
	Capacity	Staple: 50 sheets (90 gsm or less)*5 , Staple-	free Staple*6 *7: 10 sheets (80 gsm or less)
c	Paper Size*8	Standard size: Max A3, 11 x 17"; Min A5	
Staple	Paper Weight	Staple: 52 to 350 gsm, Staple-free Staple*6	*7: 64 to 105 gsm
	Position	Single stapling, Dual stapling	
	Number of Holes	2-hole / 4-hole punch or 2-hole / 3-hole pur	nch (US Specifications)
Punch*9	Paper Size*10	Standard size: Max A3, 11 x 17"; Min A5	
	Paper Weight	52 to 220 gsm	
	Capacity*11	-	Saddle Staple: 20 sheets (90 gsm or less) Single Fold: 5 sheets (90 gsm or less)
Booklet Finishing	Paper Size	-	Standard size: Max A3, 11 x 17", Min JIS B5
	Paper Weight	-	Saddle Staple: 64 to 300 gsm Single Fold: 64 to 300 gsm
Dimensions*12		W 771 x D 692 x H 1,054 mm When Folder Unit CD3 is installed : W 1,008 x D 692 x H 1,054 mm	W 776 x D 692 x H 1,054 mm When Folder Unit CD3 is installed : W 1,013 x D 692 x H 1,054 mm
Weight		Finisher-C4 (w/o Punch): 45 kg Finisher-C4 (w Punch): 48 kg Finisher-C5 (w Punch): 53 kg Folder Unit CD3: + 52 kg	Finisher-C4 with Booklet Maker (w/o Punch): 58 kg Finisher-C4 with Booklet Maker (w Punch): 61 kg Finisher-C5 with Booklet Maker (w Punch): 65 kg Folder Unit CD3: + 52 kg

Note: Only stapled stapling is available with Finisher-C4 and Finisher-C4 with Booklet Maker. You cannot add staple-free s Note: Both stapled stapling and staple-free stapling are available with Finisher-C5 and Finisher-C5 with Booklet Maker.

Note: Transport Unit is required. *1: 52 to 55 gsm output paper may not be aligned properly depending on the paper type.

*2: 80 gsm paper. *3: When larger size sheets are stacked on top of smaller size sheets.

*4: When the output paper size is the same. *5: Up to 65 sheets can be stapled when the Finisher-C Staple Unit 65 Sheets is installed. However, depending on the paper type,

*5: Up to 65 sheets can be stapled when the Finisher-CS staple Unit 65 Sheets is installed. However, depending on the paper type, incorrect stapling such as uneven edge alignment of sets may occur.
*6: Staple-free stapling is available with Finisher-CS and Finisher-CS with Booklet Maker.
*7: Staple-free stapling does not have binding force equal to stapled stapling. Bound part may be easily separated depending on the paper stape represtrue, humidity, and how the page is turned over.
*8: Available staple positions vary depending on the paper size.
*9: Punching function cannot be added.Select a finisher with the hole punching function.
*10: Available number of punch holes varies depending on the paper size.
*11: The maximum number of sheets varies depending on the paper size.
*12: Inner connector within the body is excluded.

Square Back Fold Trimmer D1 (Optional)

Item		Description	
Paper Size		Same as the paper size of the Finisher D6 Booklet Finishing	
Paper Weight		Same as the paper weight of the Finisher D6 Booklet Finishing	
Booklet Tray Capacity*1		20 sets (15 sheets bind and below), 15 sets (16 sheets bind and above)	
	Capacity*2	Saddle Staple: 30 sheets, Single Fold: 5 sheets	
Face Trim	Trim dimensions	2 to 20 mm	
Square Back Capacity*2*3		30 sheets	
Power Supply / Maximum Power Consumption		AC100-240 V +/- 10 %, 0.8 A (100 V) / 0.4 A (240 V), 50/60 Hz common, 96 W	
Dimensions / Weight		W 1,066 x D 725 x H 552 mm, 100 kg	
		sher D6 with Booklet Maker (when Interface Decurler Module D1 is installed). depending on paper type and other usage conditions.	

The capacity can decrease depending on type and weight of paper being used and other conditions
 Square back finishing is not supported for single-folding and saddle stapling of less than 5 sheets.

Crease / Two-sided Trimmer D2 (Optional)

Item		Description	
Two-sided Trim	Paper Size	Standard size: Max A3, 11 x 17"; Min A4, Letter Custom size: Max 330 x 488 mm; Min 194 x 210 mm	
	Paper Weight	52 to 350 gsm	
	Trim dimensions	One side: 6 to 25 mm	
	Paper Size	Standard size: Max A3, 11 x 17"; Min JIS B5 Custom size: Max 330 x 488 mm; Min 182 x 210 mm	
Crease	Paper Weight*1	52 to 350 gsm	
	Number of lines*2	1 to 5	
Power Supply / Maximum Power Consumption Dimensions / Weight		AC100-240 V +/- 10 %, 4 A (100 V) / 2 A (240 V), 50/60 Hz common, 480 W	
		W 605 x D 725 x H 992 mm, 128 kg	

Note: Exclusive optional for Finisher D6 with Booklet Maker (when Interface Decurler Module D1 is installed).

*1: Up to 300 gsm is supported for booklet finishing. 157 gsm or more is supported for single sheet. *2: The continuous print speed will decrease significantly as the number of lines increases.

Finisher D6 / Finisher D6 with Booklet Maker (Optional)

Item		Description		
item		Finisher D6	Finisher D6 with Booklet Maker	
Туре	Output Tray	Sort / Stack		
	Finishing Tray	Sort (Offset available) / Stack (Offset available)	ble)	
	Booklet Tray	-	Sort / Stack	
Dana a Cina	Output Tray	Standard size: Max A3, 11 x 17"; Min A6 Custom size: Max 330 x 1,300 mm*1; Min 2	100 x 148 mm	
Paper Size	Finishing Tray	Standard size: Max A3, 11 x 17", Min A5 Custom size: Max 330 x 488 mm; Min 148	x 148 mm	
Paper	Output Tray	52 to 350 gsm		
Weight	Finishing Tray	52 to 350 gsm		
	Output Tray	500 sheets (A4)		
Paper Capacity* ²	Finishing Tray	[Without Stapling] A4: 3,000 sheets JJS B4 or larger: 1,500 sheets Mixed Size Stacking* ³ : 350 sheets [With Stapling] A4: 200 sets or 3,000 sheets JS B4 or larger: 100 sets or 1,500 sheets	[Without Stapling] A4: 2,000 sheets JIS B4 or larger: 1,500 sheets Mixed Size Stacking ^{#3} : 350 sheets [With Stapling] A4: 200 sets or 2,000 sheets JIS B4 or larger: 100 sets or 1,500 sheets	
	Booklet Tray	-	20 sets*4	
	Capacity	100 sheets (90 gsm or less)*5		
C 1 1	Paper Size*6	Standard size: Max A3, 11 x 17", Min A5		
Staple	Paper Weight	52 to 350 gsm		
	Position	Single stapling, Dual stapling, 4 stapling		
	Number of Holes	2-hole / 4-hole punch or 2-hole / 3-hole punch (US Specifications)		
Punch*7	Paper Size*8	Standard size: Max A3, 11 x 17"; Min JIS B5	5	
	Paper Weight	52 to 220 gsm		
Booklet	Capacity*9	-	Saddle Staple: 30 sheets (90 gsm or less) Single Fold: 5 sheets (220 gsm or less)	
Finishing	Paper Size	-	Standard size: Max A3, 11 x 17"; Min JIS B5	
	Paper Weight	-	60 to 350 gsm	
Power Supp	ly	AC100-127 V +/- 10 %, 3 A, AC200-240 V	+/- 10 %, 1.8 A, 50/60 Hz common	
Maximum P Consumptic		360 W		
Dimensions / Weight		W 855 x D 725 x H 1,200 mm, 85 kg When Folder Unit CD2 is installed: W 1,092 x D 725 x H 1,200 mm, 142 kg	W 892 x D 725 x H 1,200 mm, 105 kg When Folder Unit CD2 is installed : W 1,129 x D 725 x H 1,200 mm, 162 kg	
*1: For paper sheets of k 1,300 mm *2:82 gsm pap *3: When larg *4: When 16 s *5: 65 sheets *6: Available s *7: Optional.	longer than 330 x ong paper up to 3 can be stacked. per. er size sheets are sheets/set. for sizes exceedin taple positions va	I30 x 660 mm; 100 sheets of long paper up to 330 stacked on top of smaller size sheets.	e optional Banner Print Extension Kit is installed, 15	

*9: The maximum number of sheets varies depending on the paper weight. Booklet may not be tightly closed depending on the size or type of the paper.

High Capacity Stacker A1 (Optional)

Item		Description
	Output Tray*2	500 sheets*3
Paper Capacity*1	High Capacity Stacker – Stacker Cart	5,000 sheets
	Output Tray	Standard size: Max A3, 11 x 17"; Min A6 Custom size: Max 330 x 1,300 mm; Min 100 x 148 mm
Paper Size	High Capacity Stacker – Stacker Cart	Standard Size: Max A3, 11 X 17, Min JIS B5 Custom Size: Max 330 x 488 mm: Min 203 x 182 mm
	Output Tray	52 to 350 gsm
Paper Weight	High Capacity Stacker – Stacker Cart	52 to 300 gsm
Power Supply / Maximum Power Consumption		AC100-240 V +/- 10 %, 1.5 A (100 V) / 0.8 A (240 V), 50/60 Hz common, 192 W
Dimensions / Weight*4		W 800 x D 725 x H 1,042 mm, 155 kg
Note:Interface Decurier Module D1 is required. 1:80 gsm paper. 2: For paper longer than 330 x 488 mm, the capacity is not guaranteed. When the optional Banner Print Extension Kit is installed, 100 sheets of long paper up to 330 x 729 mm; 10 sheets of long paper up to 330 x 1,300 mm can be stacked. *3: When the optional Banner Print Extension Kit is installed, 250 sheets. 4: Including Stacker Cart.		

Interface Module D1 (Optional)

Item	Description	
Power Supply / Maximum Power Consumption	Supplied from the Finisher D6 or Finisher D6 with Booklet Maker	
Dimensions / Weight	W 165 x D 725 x H 992 mm, 25 kg	
to the printer.	nterface Decurler Module D1 is necessary for connecting Finisher D6 or Finisher D6 with Booklet Maker	
Note: When this option is installed, the only option for the connectable Finisher D6 or Finisher D6 with Booklet Maker is Folder		

CD2.

Interface Decurler Module D1 (Optional)

Item	Description
Power Supply / Maximum Power Consumption	AC100-240 V +/- 10 %, 2.5 A (100 V) / 1.0 A (240 V), 50/60 Hz common, 250 W
Dimensions / Weight	W 340 x D 725 x H 992 mm 40 kg

Note: Interface Decurler Module D1 is necessary for connecting High Capacity Stacker A1 to the printer. Note: Interface Module D1 or Interface Decurler Module D1 is necessary for connecting Finisher D6 or Finisher D6 with Booklet Maker to the printer.

Inserter D1 (Optional)

Item	Description
Paper Size	Standard size: Max A3, 11 x 17"; Min A5*1 Custom size: Max 330 x 488 mm; Min 182 x 148 mm
Paper Weight	52 to 350 gsm
Paper Capacity*2	250 sheets
Power Supply	Supplied from the Interface Decurler Module D1
Dimensions / Weight	W 700*3 x D 725 x H 1,235 mm, 45 kg
Note: Exclusive optional for *1: Available when customs	Finisher D6 or Finisher D6 with Booklet Maker (when Interface Decurler Module D1 is installed). ize is entered

*2: 82 gsm paper. *3: The width of the paper transfer area when connected to the device is 165 mm

Enhanced basic functions

Copy

- Output Color
 Paper Supply
- Reduce/Enlarge
- Slight Reduction
- Auto 2 Sided Output
- Pages per Side (2 Pages / 4 Pages / 8 Pages)
 Copy Output
- (uncollated/collated)
- Single Color / Dual Color Copy
- Copy (ID Card)
- Mixed Size Originals
 Original Size
- Image Enhancement
 Book Copying / 2 Sided Book Copying
- Edge Erase
- Image Shift
- Mirror Image / Negative Image
- Image Rotation
- Booklet Creation Multiple-Up x Booklet
- Creation
- Book Copying
- Covers
- Poster
- Repeat Image
- Preset Repeat Image
- Annotations
- Watermark(optional)
- Delete Outside / Delete Inside
- Joint Job

fujifilm.com/fbau

Tel. +61 2 9856 5000

FUJIFILM

FUJIFILM Business Innovation Australia Ptv Ltd 8 Khartoum Road MACQUARIE PARK NSW 2113 Australia

Sample Job Staple / Hole Punch / Folding (optional)

Print

- PCL
- PostScript (optional)
 Multi-Model Print Driver 2
- Secure Print
- Sample Set
- Delayed Print
- Print from Folder
 Form Registration
- Multiple-Up
 Booklet Creation
- Multiple-Up x Booklet
- Creation
- Poster
- Covers / SeparatorsLong Paper Printing
 Envelope printing

- Private Charge Print
- Charge Print
 Print from USB (optional)
 Staple / Punch / Folding
- (optional)
- Server-less On-Demand Print (optional)

Send Direct Fax Address Book (maximum) 5,000 entries) • Broadcast Transmission /

SIP Fax (optional)

Fax (Optional)

(optional)

Internet Fax

Group Transmission • Redial / Resend Unsent

• G3 × maximum 3 ports

- Documents
- Rotate 90 Degrees
- Preview
- 2 Sided Scanning
 Resolution

- Lighten / Darken
 Original Type
 Mixed Size Originals
- Transmission Header
- Priority Send / Delay Start
 Cover Page
 Remote Folder
- Transmission Report
- Activity Report
- Re-enter Recipient

- Prevents Unsolicited Faxes
 Prohibit Direct Fax
 Receive Paperless Fax
 Simple Image Log Support
 Paperless Fax Delivery

PANTONE

For Your Safety

Validated

notice for improvements.

(optional)

Scan(optional)

- Scan to Folder (TWAIN driver/Web browser)
- Transfer via SMB/FTP/SFTP
- Email

If the storage media of the base unit fail, loss of received data, accumulated data, registered setting data, etc. may occur. In no event shall the Company be liable for any damages whatsoever arising from loss of data. Functional spare parts will be available for at least 7 years after the product is no longer manufactured.

- Scan (URL)
- Scan to USB (optional)
- Simultaneous transmission such as Email / Transfer via SMB, etc. ScanAuto
- Preview

Others

- Color Scanning
- 2 Sided Scanning

High Compression

Searchable Text (optional)

(High Speed)(optional) • Job Flow Sheets

Scan Delivery (optional)

Local Authentication

*1: High Compression / Specific Color /

*2: High Compression / Specific Color /

Microsoft Entra ID*³ linked

authentication (optional)

 Data Overwrite (optional) Secure Watermark (optional) Image Log (optional)

 Job History Export *3: Formerly Azure Active Directory. Note: More options may need to be added depending on the model.

Adobe PostScript

The available model varies depending on the country/region. Please ask the sales representatives for details. The product specifications, appearance and other details in this brochure are subject to change without

Reproduction Prohibitions Please note that reproduction of the following is prohibited by law : •Domestic and foreign currencies, government-issued securities, and national bonds and local bond certificates. •Unused postage stamps, post cards, etc. •Certificate stamps stipulated by law. •Reproducing works forming the subject matter of copyright (literary works, musical works, paintings, engravings, maps, cinematographic works, drawings, photographic works, etc.) is not permitted unless the reproduction is for the purpose of personal use, family use or other similar uses within a limited circle.

personal use, family use or other similar uses within a limited circle. **Trademarks** •FUJIFILM and FUJIFILM logo are registered trademarks or trademarks of FUJIFILM Corporation. •Apeos, ApeosPro, Cloud Service Hub, Cloud On-Demand Print, Working Folder is registered trademarks or trademarks of FUJIFILM Business Innovation Corp. •Xerox, Xerox and Design, FreeFlow and VIPP are registerd trademarks or trademarks of Xerox Corporation in Japan and/or other cuuntries. •Adobe, Adobe logo, PostScript and PostScript logo are either registered trademarks or trademarks of Adobe in the United States and/or other countries. •Apple, AirPrint and Mac are trademarks of trademarks of Adobe in in the U.S. and other countries. •Apple, AirPrint and Mac are trademarks are trademarks or trademarks of Pantone LLC in the United States and/or other countries. •All product names and company company intered in the bookuw are trademarks on the domarke of their prenetive company.

names mentioned in this brochure are trademarks or registered trademarks of their respective companies

Before using the product, read the Instruction Manual carefully for proper use. Use the product with the power source and voltage specified. Be sure to establish ground connection. Otherwise with the power source and voltage specified. Be sure to establish ground connection. Otherwise electronic shock may result in the case of a failure or short circuit.

The information is as of November, 2023. PIC-0172 AU (2104-R4)

Searchable Text / Security / Signature / Optimise For Quick Web View

Searchable Text / Security / Signature

Remote Authentication (optional)

IC Card Log In (optional)
 Serverless Authentication (optional)
 Secondary Ethernet (optional)
 Wi-Fi Support (optional)
 Data Encryption

Message screen from an administrator

Adobe PDF Print Engine

- Mixed Size Originals
 File Format: TIFF / JPEG / PDF*1 / XDW(DocuWorks)*2
 Microsoft Excel/Word format (optional)
- Single File for Each Page